


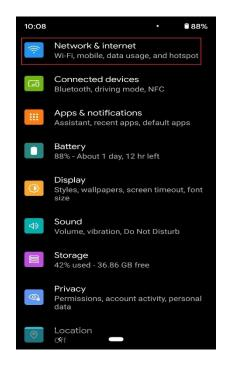
Android Phone Instructions

Prepared using Note 10 Plus with Android 11operating system NOTE: This may not work on some of Android 11 Devices

1. Go to Settings



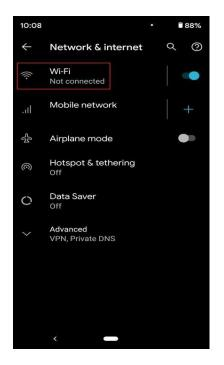
2. Go to Network & Internet



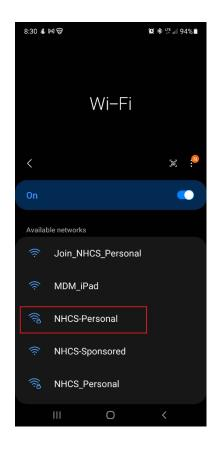
New Hanover County Schools Technology Department 7/26/21



3. Press Wi-F



4. Select NHCS-Personal



New Hanover County Schools Technology Department 7/26/21

NHCS- Personal Network Android Phone Instructions

5. Enter the following information

EAP method: PEAP Identity: NHCS Username **Password: NHCS Password CA Certificate: Do Not Validate**

8:34 🖿 🕹 🎮 🔹	黛 🕸 🐺 📶 94% 🔳
< NHCS-Personal	
EAP method PEAP	
Identity first.last	
Enter password	
CA certificate Don't validate	
No certificate specified. Your connection won't be private.	
Auto reconnect	•••
Advanced	
	Connect
111	0 <

At this point you are connected to the NHCS-Personal network.